

How to Prep & Price

Non-Clothing Items

Accepted









No Thank You






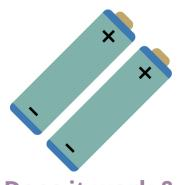




Questions while you inspect your items:







Does it work & have batteries?



Are all pieces included?



Is it priced correctly?



Non-Clothing Items on Hangers



Swaddles

Baby Carriers
Baby Wrap/Sling

Diaper Bags Backpacks

Questions while you inspect your items:



Is it clean? Is it safe?



Is the hanger a question mark?



Is it attached correctly



Is it priced correctly?



How to Prep & Price

Books, Puzzles, Games

Accepted

No Thank You








Use Painter's tape on books & game boxes

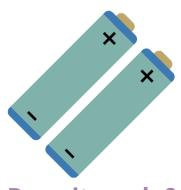





Questions while you inspect your items:



Is it clean?
Is it safe?



Does it work & have batteries?




Are ALL pieces included?



Is it priced correctly?




Large Items & Equipment



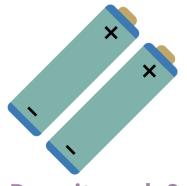
- 1. Print JBF tags for large items
- 2. Wait to attach Keep them separate
- 3. Add tag to Yellow Ticket @ Drop Off
- 4. Attach Yellow Ticket to item!



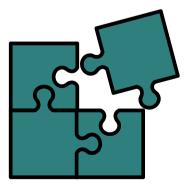
Questions while you inspect your items:



Is it clean? Is it safe?



Does it work & have batteries?



Are all pieces included?



Is it priced correctly?